


B2B Transparency Report


Reviewed by Saphe: 02/17/2025

Producer: Coastal Green CBD


Product Name: Coastal Green – 20:1 CBD:THC Wild Berry Gummy

Batch ID: (RE69)(RE93)G271 **Product Expiration:** 02/05/2026









01. Seed/Clone Documentation	
Supplier Name:	Confidential
Lab Name:	N/A

02. Biomass Documentation	
Supplier Name:	Confidential
Lab Name:	Internal

03. Extract Documentation	
Supplier Name:	Confidential
Lab Name:	Gobi Hemp, CO

04. Final Formulation	
Supplier Name:	Confidential
Lab Name:	Gobi Hemp, CO

License	Verified (Y/N)
- Oregon Hemp Seed Registration - Colorado Industrial Hemp	Yes

License	Verified (Y/N)
- Oregon Hemp Grower - Colorado Industrial Hemp	Yes

License	Verified (Y/N)
- Oregon Hemp Handler - Colorado Food Processor	Yes

License	Verified (Y/N)
Tennessee Food Processor License	Yes

Testing Documentation	Verified (Y/N)

Testing Documentation	Verified (Y/N)
Potency	Yes

Testing Documentation	Verified (Y/N)
Potency: THC & CBD	Yes

Testing Documentation	Verified (Y/N)
Potency: THC & CBD	Yes
Pesticides	Yes
Heavy Metals	Yes
Mycotoxins	Yes
Mold/Microbials	Yes

Certifications	Verified (Y/N)
USDA Organic	Yes

Certifications	Verified (Y/N)
USDA Organic	Yes

Certifications	Verified (Y/N)
GMP Certified	Yes
Kosher	Yes
ISO 9001:2015	Yes
FDA Registered	Yes
Non-GMO	Yes

Certifications	Verified (Y/N)

Gobi Hemp - Certificate of Analysis



Manifest: 2502070001

Sample ID: 1A-GHEMP-2502070001-0002

Name: 20:1 CBD:THC Wild Berry Gummy - (RE69)(RE93)G271

Type: Infused (edible)
Client ID: CID-50292

Client: Coastal Green CBD

Address: PO Box 8148 Myrtle Beach SC 29578

Test Performed: Potency

Report No: P-2502070001-V3

Receive Date: 2025-02-07
Test Date: 2025-02-10
Report Date: 2025-02-11
Sample Condition: Good
Method Reference: GH-OP-06

Scope: The content of 21 cannabinoids was determined by an in-house developed method certified by CDPHE for solvent extraction followed by High Performance Liquid Chromatography with Diode Array Detection.

Totals	mg/unit	mg/g	percent
Total THC	1.00	0.22	0.02
Total CBD	20.11	4.47	0.45
Total CBG	ND	ND	ND
Total Cannabinoids	23.31	5.18	0.52
Total THC:CBD Ratio		1:20.04	
Net Weight (g)	4.50		

Total CBD = CBD + (CBDA x 0.877); Total CBG = CBG + (CBGA x 0.877) Total THC = Δ^9 THC + (THCA x 0.877)

Cannabinoids	mg/unit	mg/g	percent
CBDVA	ND	ND	ND
CBDV	ND	ND	ND
CBDA	ND	ND	ND
CBGA	ND	ND	ND
CBG	ND	ND	ND
CBD	20.11	4.47	0.45
Δ9 THCV	ND	ND	ND
Δ9 THCVA	ND	ND	ND
CBN	ND	ND	ND
CBNA	ND	ND	ND
EXO-THC	ND	ND	ND
Δ9 ΤΗС	1.00	0.22	0.02
Δ8 THC	ND	ND	ND
Δ10-S THC	ND	ND	ND
CBL	ND	ND	ND
Δ10-R THC	ND	ND	ND
CBC	1.22	0.27	0.03
Δ9 ΤΗСΑ	ND	ND	ND
CBCA	ND	ND	ND
CBLA	ND	ND	ND
CBT	0.97	0.22	0.02

ND - not detected; LOQ - limit of quantitation; ULOQ - upper limit of quantitation;

Lab Comments:

Bugi Perrone, QA Advisor

Date



This report has been prepared by Gobi Hemp Laboratory exclusively for our Client and their Authorized Representatives. All analytical work is conducted in accordance with a mutually agreed upon scope of work and the terms and conditions as expressed in the Gobi Hemp Laboratory Service Agreement. This report is not to be reproduced in whole or in part without prior written approval. The results shown on this report relate only to the samples submitted to the laboratory. Estimated Uncertainty available upon request. Only cannabinoids included in the table above are ISO/IEC 17025:2017 accredited.



Gobi Hemp

Microbial Contaminant Report - Certificate of Analysis



Manifest: 2502070001

Sample ID: 1A-GHEMP-2502070001-0002

Sample Name: 20:1 CBD:THC Wild Berry Gummy - (RE69)(RE93)G271

Sample Type: Infused (edible)
Client ID: CID-50292

Client: Coastal Green CBD

Address: PO Box 8148 Myrtle Beach SC 29578

Test Performed: Hemp Lab

Report No: M-2502070001-V1

 Receive Date:
 2025-02-07

 Test Date:
 2025-02-08

 Report Date:
 2025-02-11

Sample Condition: Good

Method Reference: MBH-OP-02, MBH-OP-03,

MBH-OP-05, MBH-OP-10,

MBH-OP-11

Scope: Contaminant testing for the identified pathogens Salmonella spp. and Shiga Toxin Virulence Genes, O26,O45, O103, O111, O121, O145 and O157:H7 serogroups of Escherichia coli (STEC) was performed through Polymerase Chain Reaction (PCR) presumptive experimentation, and confirmed through cultural methodology where applicable. Results for Salmonella spp. and STEC are represented as a negative or positive determination, a negative result indicating no detection of the respective contaminant.

Total Yeast and Mold Count (TYMC)/Total Aerobic Count(TAC)/Total Coliform Count (TCC) were determined through 3M™ Petrifilm™ plating technology. The TYMC/TAC/TCC is represented as a count in colony forming units per gram (cfu/g).

Microbial Contaminants	Results
Salmonella spp.	ND
STEC	ND
Total Yeast and Mold	<100 CFU/g
Total Aerobic	<100 CFU/g
Total Coliform	<100 CFU/g

STEC - shiga toxin-producing *Escherichia coli*; TYMC - total yeast and mold count; TAC - Total Aerobic Count; TCC - Total Coliform Count; NT - Not Tested;

Lab Comments:

Bugi Perrone, QA Advisor

2025-02-11

Date



This report has been prepared by Gobi Hemp Laboratory exclusively for our Client and their Authorized Representatives. All analytical work is conducted in accordance with a mutually agreed upon scope of work and the terms and conditions as expressed in the Gobi Hemp Laboratory Service Agreement. This report is not to be reproduced in whole or in part without prior written approval. The results shown on this report relate only to the samples submitted to the laboratory. Estimated Uncertainty available upon request



Gobi Hemp

Analytical Report - Certificate of Analysis



Manifest: 2502070001

Sample ID: 1A-GHEMP-2502070001-0002

Sample Name: 20:1 CBD:THC Wild Berry Gummy - (RE69)(RE93)G271

Sample Type: Infused (edible)
Client ID: CID-50292
Client: Coastal Green CBD

Address: PO Box 8148 Myrtle Beach SC 29578

Test Performed: Hemp Lab

Intended Use: Oral Consumption or Audited

Product

2025-02-07

Report No: MT-2502070001-V1

 Test Date:
 2025-02-12

 Report Date:
 2025-02-12

 Sample Condition:
 Good


Method Reference: GH-OP-17

Receive Date:

Scope: Arsenic, Cadmium, Lead and Mercury were determined by an Inductively Coupled Plasma Mass Spectrometer (ICP-MS) using an in-house developed method.

Elemental Impurities	LOD (ppm)	LOQ (ppm)	Parts Per Million (ppm)
Arsenic	0.007	0.025	ND
Cadmium	0.003	0.01	ND
Lead	0.003	0.01	ND
Mercury	0.0009	0.003	ND

ND - not detected; ULOQ - upper limit of quantitation; LOD - limit of detection; LOQ - limit of quantitation



Lab Comments:

Jessi Girodo QA Associate

2025-02-12

Date



This report has been prepared by Gobi Hemp Laboratory exclusively for our Client and their Authorized Representatives. All analytical work is conducted in accordance with a mutually agreed upon scope of work and the terms and conditions as expressed in the Gobi Hemp Laboratory Service Agreement. This report is not to be reproduced in whole or in part without prior written approval. The results shown on this report relate only to the samples submitted to the laboratory. Estimated Uncertainty available upon request. Sample(s) tested at Gobi Analytical.



Gobi Hemp - Certificate of Analysis



Manifest: 2502070001

1A-GHEMP-2502070001-0002 Sample ID:

Sample Name: 20:1 CBD:THC Wild Berry Gummy - (RE69)(RE93)G271

Sample Type: Infused (edible) CID-50292 Client ID: Coastal Green CBD Client:

PO Box 8148 Myrtle Beach SC 29578 Address:

Test Performed: Hemp Lab

PE-2502070001-V1 Report No:

Receive Date: 2025-02-07 Test Date: 2025-02-14 2025-02-14 Report Date: Sample Condition: Good Method Reference: GH-OP-11

Scope: The content of 60 pesticides were quantified using liquid chromatography coupled to multiple mass spectrometry (LC-MS2) equipped with electrospray ionization (ESI) in positive mode after sample extraction using methodology based on AOAC 2007 and EN 15662 standard procedures. Identification was based on the retention time of each compound and the product mass generated using single reaction monitoring (SRM), and quantitation was determined using external standard calibration.

Analyte	Reporting Level μg/g	μg/g	Analyte	Reporting Level µg/g	μg/g
Avermectin B1a	0.1	ND	Hexythiazox	0.1	ND
Acephate	0.1	ND	Imazilil	0.1	ND
Acetamiprid	0.1	ND	Imidacloprid	0.1	ND
Aldicarb	0.1	ND	Kresoxim Methyl	0.1	ND
Azoxystrobin	0.1	ND	Malathion	0.1	ND
Bifenazate	0.1	ND	Metalaxyl	0.1	ND
Bifenthrin	0.1	ND	Methiocarb	0.1	ND
Boscalid	0.1	ND	Methomyl	0.1	ND
Captan	0.1	NT	Mevinphos*	0.1	ND
Carbaryl	0.1	ND	MGK-264	0.1	NT
Carbofuran	0.1	ND	Myclobutanil	0.1	ND
Chlorantraniliprole	0.1	ND	Oxamyl	0.1	ND
Chlordane	0.1	NT	Paclobutrazol	0.1	ND
Chlorpyrifos	0.1	ND	Pentachloronitrobenzene	0.1	ND
Clofentazine	0.1	ND	Permethrin*	0.1	ND
Coumaphos	0.1	ND	Imidan(Phosmet)	0.1	ND
Baythroid (Cyfluthrin)*	0.1	NT	Piperonyl Butoxide	0.1	ND
Cypermethrin*	0.1	NT	Propiconazole	0.1	ND
Dichlorvos	0.1	ND	Propuxor	0.1	ND
Diazinon	0.1	ND	Pyrethrin*	0.1	ND
Dimethoate	0.1	ND	Pyridaben	0.1	ND
Dimethomorph*	0.1	ND	Spinetoram	0.1	ND
Prophos	0.1	ND	Spinosad*	0.1	ND
Etofenprox	0.1	ND	Spiromefesin	0.1	ND
Etoxazole	0.1	ND	Spirotetramat	0.1	ND
Fenhexamid	0.1	ND	Spiroxamine	0.1	ND
Fenoxycarb	0.1	ND	Tebuconazole	0.1	ND
Fenpyroximate	0.1	ND	Thiacloprid	0.1	ND
Fipronil	0.1	ND	Thiamethoxam	0.1	ND
Flonicamid	0.1	ND	Trifloxystrobin	0.1	ND
Fludioxonil	0.1	ND			

NT - not tested; ND - not detected above Reporting Level; T - trace; * Total of Isomers NT - not tested; ND - not detected above Reporting Level; T - trace; * Total of Isomers

Lab Comments:

2025-02-14

Date

Bugi Perrone, QA Advisor



Gobi Hemp

Analytical Report - Certificate of Analysis



Manifest: 2502070001

Sample ID:

Client:

1A-GHEMP-2502070001-0002

Sample Name: 20:1 CBD:THC Wild Berry Gummy - (RE69)(RE93)G271

Sample Type: Infused (edible) CID-50292 Client ID:

Coastal Green CBD Address: PO Box 8148 Myrtle Beach SC 29578 **Test Performed:** Hemp Lab

R-2502070001-V1 Report No:


Receive Date: 2025-02-07 Test Date: 2025-02-14 2025-02-15 Report Date: Sample Condition: Good

Method Reference: GH-OP-16

Scope: Ochratoxin and Total Aflatoxin were quantified using liquid chromatography coupled to multiple mass spectrometry (LC-MS/MS) equipped with electrospray ionization (ESI) in positive mode after sample extraction. Identification was based on the retention time of each compound and the product mass generated using single reaction monitoring (SRM). Quantitation was determined using external calibration.

Mycotoxins	LOD (ppm)	LOQ (ppm)	Reporting Limits (ppm)	Parts Per Million (ppm)
Aflatoxin G2	0.0019	0.0050	0.0050	ND
Aflatoxin G1	0.0011	0.0050	0.0050	ND
Aflatoxin B2	0.0017	0.0050	0.0050	ND
Aflatoxin B1	0.0015	0.0050	0.0050	ND
Ochratoxin A	0.0033	0.0050	0.0050	ND

 $ND-not\ detected;\ ULOQ-upper\ limit\ of\ quantitation;\ LOD-limit\ of\ detection;\ LOQ-limit\ of\ quantitation$



Lab Comments:

2025-02-15

Bugi Perrone, QA Advisor

Date



This report has been prepared by Gobi Hemp Laboratory exclusively for our Client and their Authorized Representatives. All analytical work is conducted in accordance with a mutually agreed upon scope of work and the terms and conditions as expressed in the Gobi Hemp Laboratory Service Agreement. This report is not to be reproduced in whole or in part without prior written approval. The results shown on this report relate only to the samples submitted to the laboratory. Estimated Uncertainty available upon request.

